

Poetry Task Cards includes 24 unique multiple choice task cards that can be used to review, practice, or assess knowledge of the eight poetic devices listed on the right. There are three task cards for each poetic device: one definition and two different examples. These task cards can be used to supplement the lessons and activities in my **Poetry Unit Bundle**, or they can be used alone. Color and black and white versions are included, as well as an optional recording form and two types of answer keys. The product also includes task card images that can be used with the Plickers program. All PDF files and images can be found within the product zip file.

Independent or Small Group Practice

The cards can be printed and used by individual students, in partner or team activities, in literacy centers, or in small guided reading groups. Print the task cards on sturdy cardstock or construction paper, and laminate them if possible. Cut the cards apart and store each set in a plastic zippered bag. Be sure to print a cover card and an answer key for each set of cards. When students bag up the cards, ask them to put the cover on top and the answer key at the end. If you want students to record their answers on paper, print a copy of the recording form for each student.

Whole Group Practice and/or Assessment

You have several options for using the multiple choice cards during whole group instruction or with cooperative learning teams.

- Team Scoot You'll need one task card and one recording form for each student. Click this link to read the directions on Corkboard Connections: <u>Team Scoot - A New Twist on an Old Favorite</u>
- 2. **Showdown** You'll need a set of task cards for each team, and each student will need a dry erase board and marker. Click this link to read the directions on Corkboard Connections: <u>Show What You Know</u>
- 3. Formative Assessment (Document Camera) Display each task card, one at a time, using a document camera and have your students respond on dry erase boards.
- 4. Formative Assessment (Digital Images and Plickers) If you prefer not to print the cards, you can use the task card images included with this product for "paperless" assessment by projecting them onto a screen. You can also use the task card images with the free Plickers program described on the next page.

simile rhyme rhythm metaphor repetition alliteration onomatopoeia personification

	Poet					Date	_	_			Poet					Nome				_
	Read H	ions the def	festo nd ti		oxorepie d rearrie	an each fa er below, pr t poetic dev	nd bo	Per alo			Direction Read to card. Th	ons he del	Finition and the	n or e	usimple d numbe	on each ta cr below, ar poetic dev	ek nd	N. NO	2	
	Gard		An	iswer		Cond		Ari	Sweet		Cord		An	Swer		Cord		An	swer	-
	1		в	c	D	13	٨	в	С	D	1	٨	В	С	D	13	A	в	с	t
7	2	-	В	c	D	14	٨	в	с	D	2	٨	в	С	D	14	A	в	с	t
1	3	۸	в	c	D	15	٨	в	C	D	3	٨	в	с	D	15	A	в	с	t
	4	۸	В	С	D	16	٨	в	С	D	4	٨	в	С	D	16	A	в	с	C
	5	A	в	с	D	17	٨	в	С	D	5	٨	в	с	D	17	A	в	с	t
	6	A	в	с	D	18	٨	в	С	D	6	٨	в	С	D	18	A	в	С	C
	7	۸	в	с	D	19	٨	в	С	D	7	٨	в	С	D	19	٨	в	с	C
	8	A	в	¢	D	20	٨	в	C	D	8	A	в	С	D	20	A	в	с	t
	9	۸	в	С	Þ	21	٨	в	С	D	٩	٨	в	С	D	21	٨	в	с	C
	10	۸	в	c	Þ	22	٨	в	С	D	10	٨	в	С	D	22	A	в	с	t
	11	۸	в	с	D	23	٨	8	С	D	11	٨	в	с	D	23	٨	в	с	t
	12	L .	В		ħ	24		в	С	D	12		в		0	24	٨	в	с	1



How to Use the Task Cards with Plickers

Plickers is a free, interactive assessment tool that uses "paper clickers" as replacements for clicker devices. The teacher prints a unique Plicker card for each student. During the lesson, the teacher displays a multiple choice question, and students hold up their Plickers to respond. The teacher scans the cards with a mobile device, similar to the way one would scan a QR code. He or she can instantly see assessment data for that question including who has the correct answer and who does not.


The main problem with Plickers is that teachers have to enter the questions and answers manually. Fortunately, there's a feature that allows the user to import images for the questions which is a huge time-saver. When you upload a task card image that has multiple choice answers, you never have to type the questions or the answers! To make this process easier for you, I've created images from all 24 Poetry Task Cards. They're in a separate folder with a step-by-step tutorial, *Plickers Made Easy with Task Cards.*

Before you take a look, go to <u>www.plickers.com</u> to set up your free account and watch their online video tutorials. Then follow my Plickers tutorial to import the task card images and add them to your Plickers library.

More Plickers Resources

Plickers is such an amazing free tool that I was inspired to present two webinars and write two blog posts about the program. I covered how to get started with Plickers as well as innovative ways to use Plickers beyond assessment.


I also set up a Facebook group for teachers who are using Plickers because I wanted a place where everyone could share ideas and support each other. You can find links to all of these Plickers resources on my <u>Interactive Teaching Made Easy</u> page on Teaching Resources.











Poetry Task Cards		c Device ble Choice		
Poetic Devices Quick Check	1. C	7. D	13. B	19. <mark>B</mark>
Multiple Choice	2. D	8. A	14. A	20. D
Task Cards	3. A	9. B	15. <mark>A</mark>	21. D
Task Caras) 4. B	10. <mark>B</mark>	16. <mark>B</mark>	22. C
by Laura Candler	5. D	11. A	17. C	23. A
	6. C	12. D	18. A	24. C

Poetry Task Cards

@2016 Laura Candler ~ www.lauracandler.com

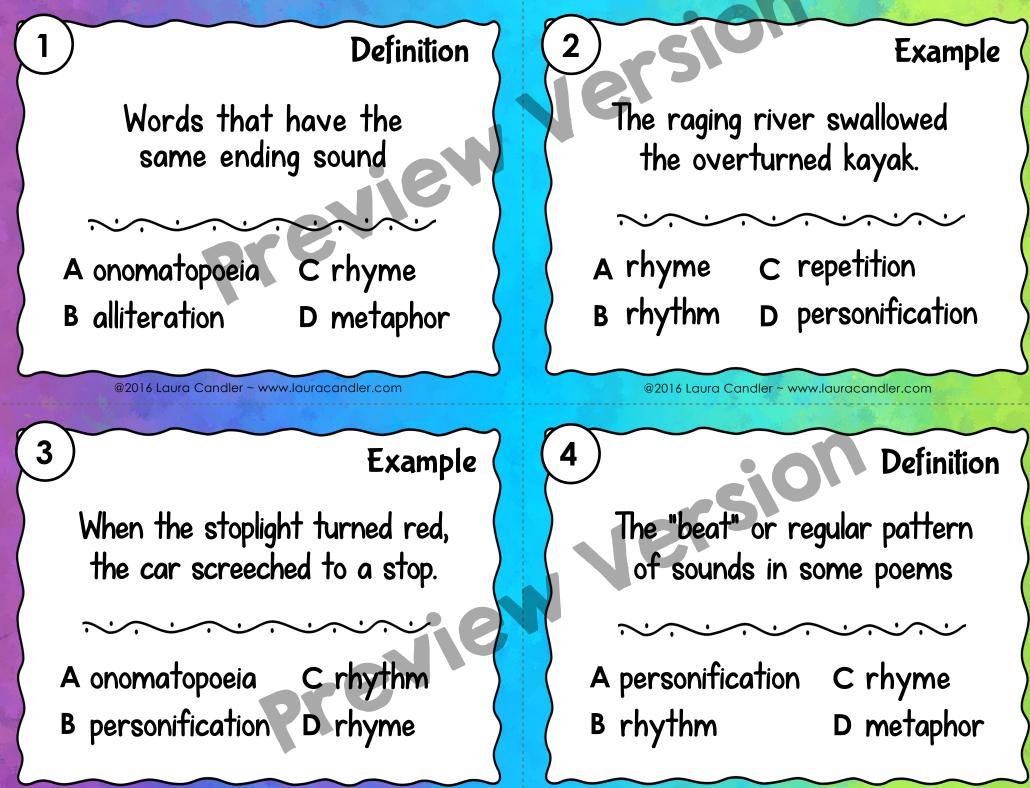
Poetic Devices Quick Check

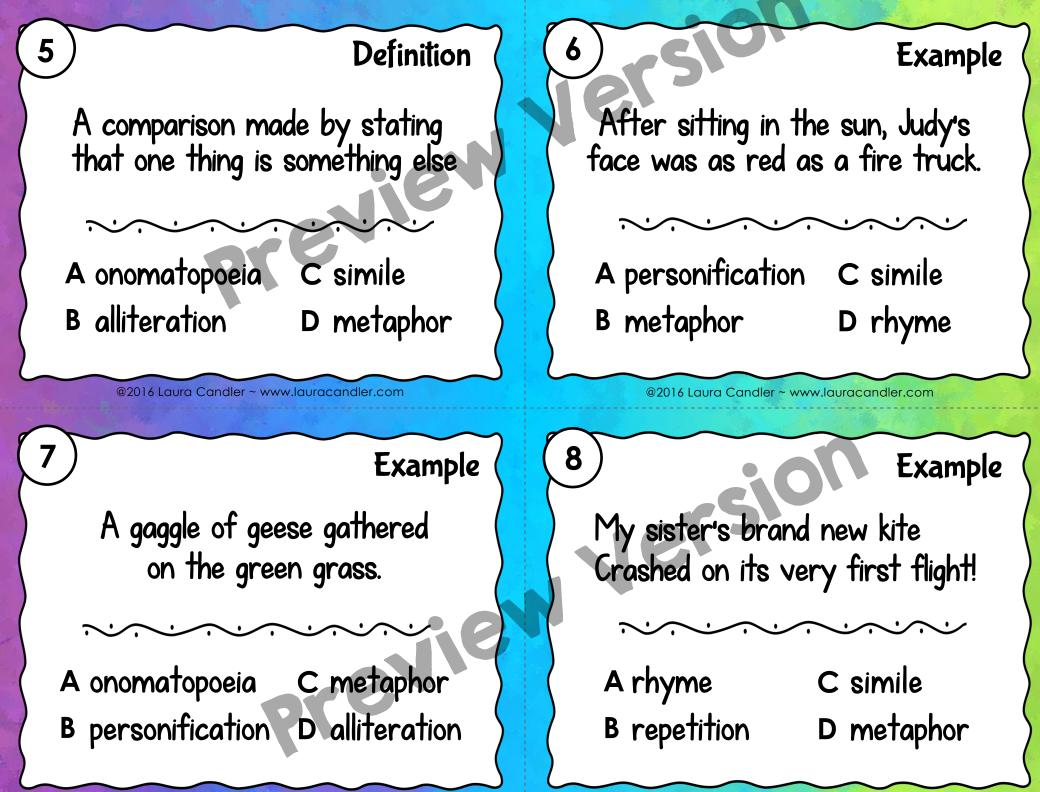


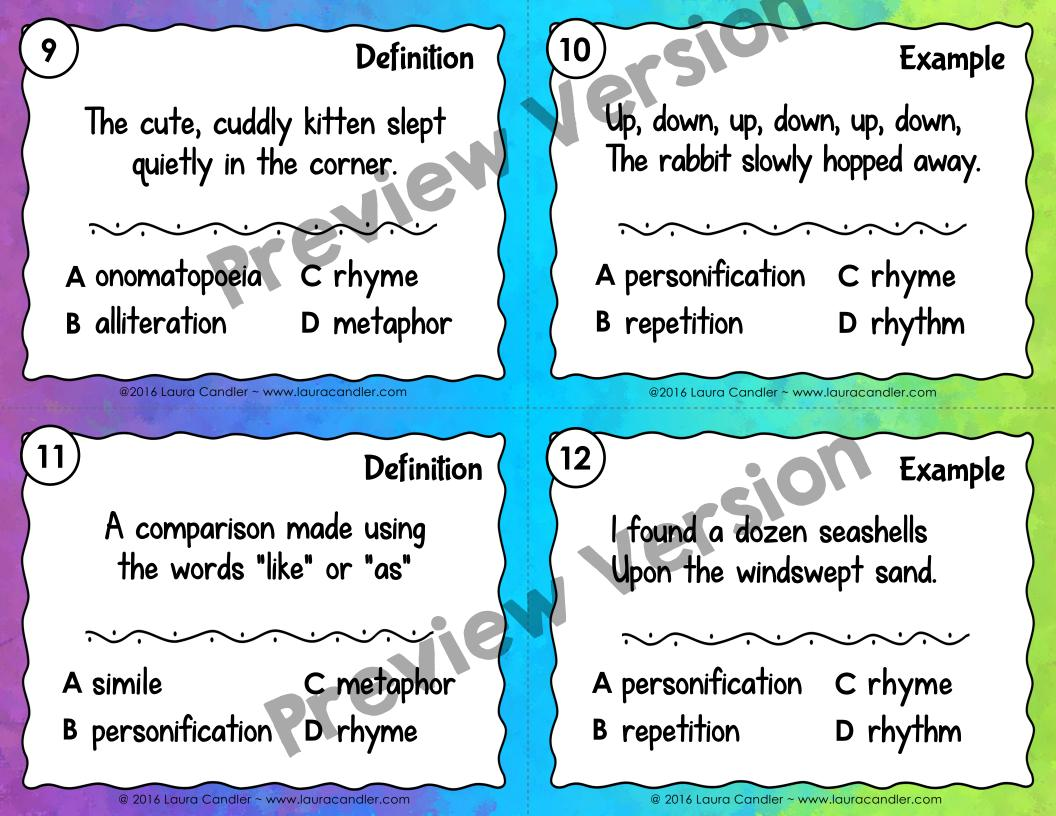
Multiple Choice Task Cards

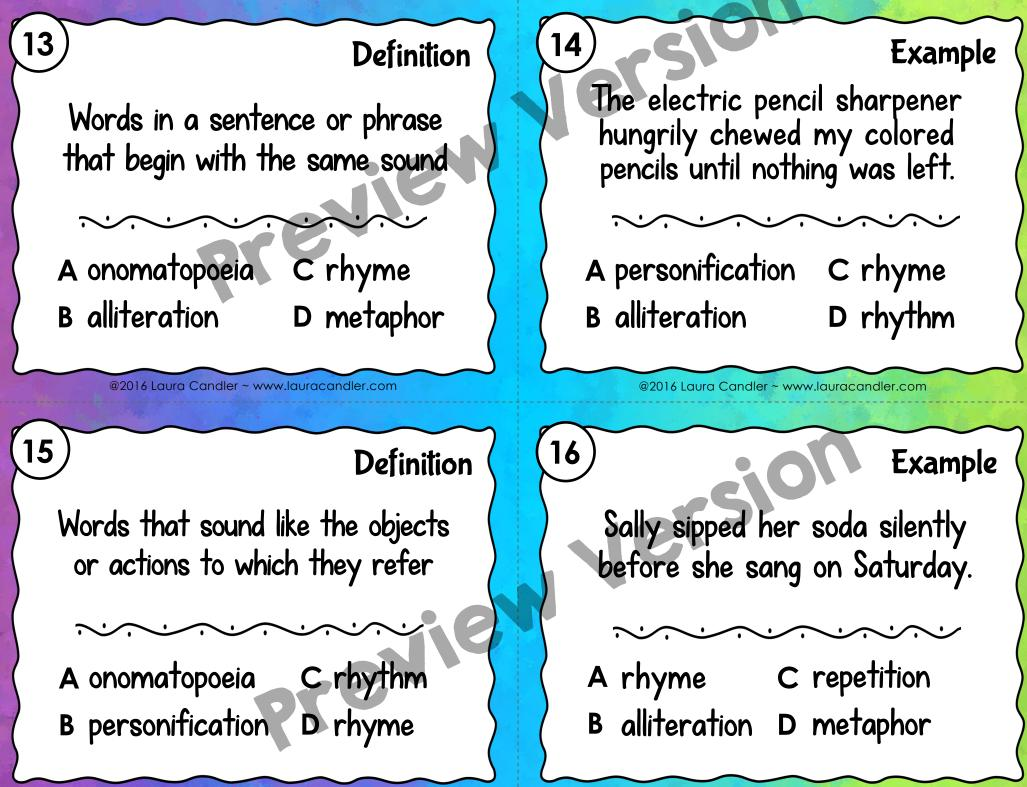
by Laura Candler

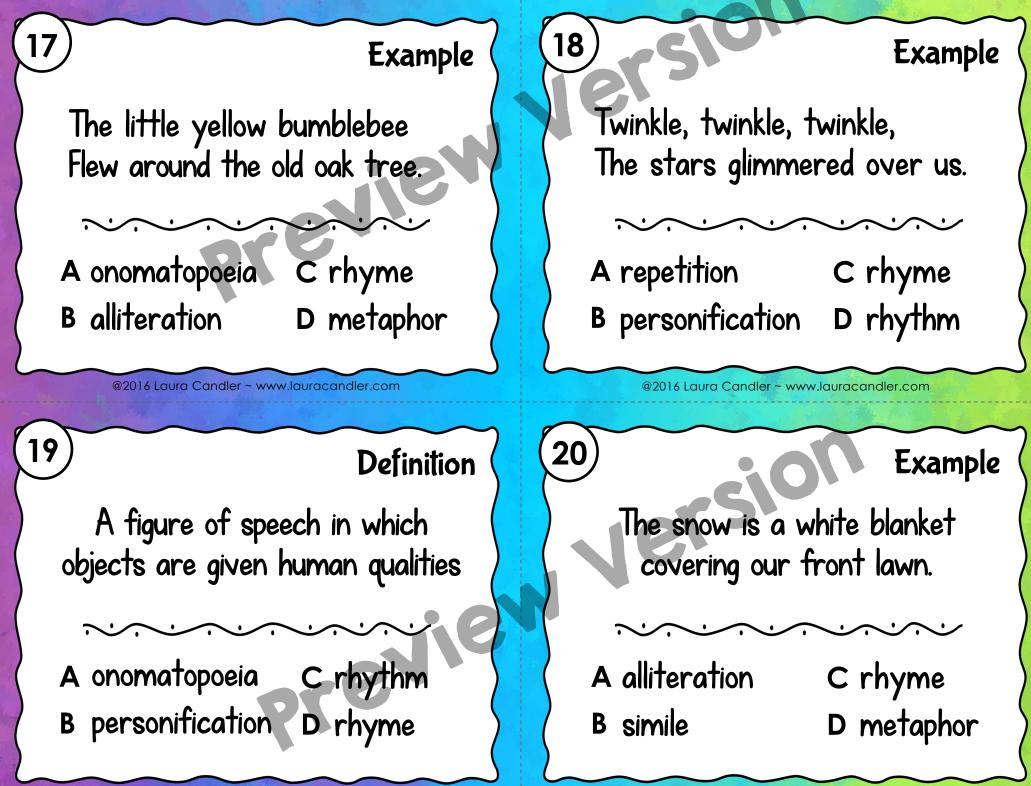
			/ices				2
1.		7.	D	13.	В	19.	В
2.	D	8.	A	14.	A	20.	D
3.	A	9.	В	15.	A	21.	D
4.	B	10.	В	16.	В	22.	С
5. I	D	11.	A	17.	С	23.	A
6. (С	12.	D	18.	A	24.	С

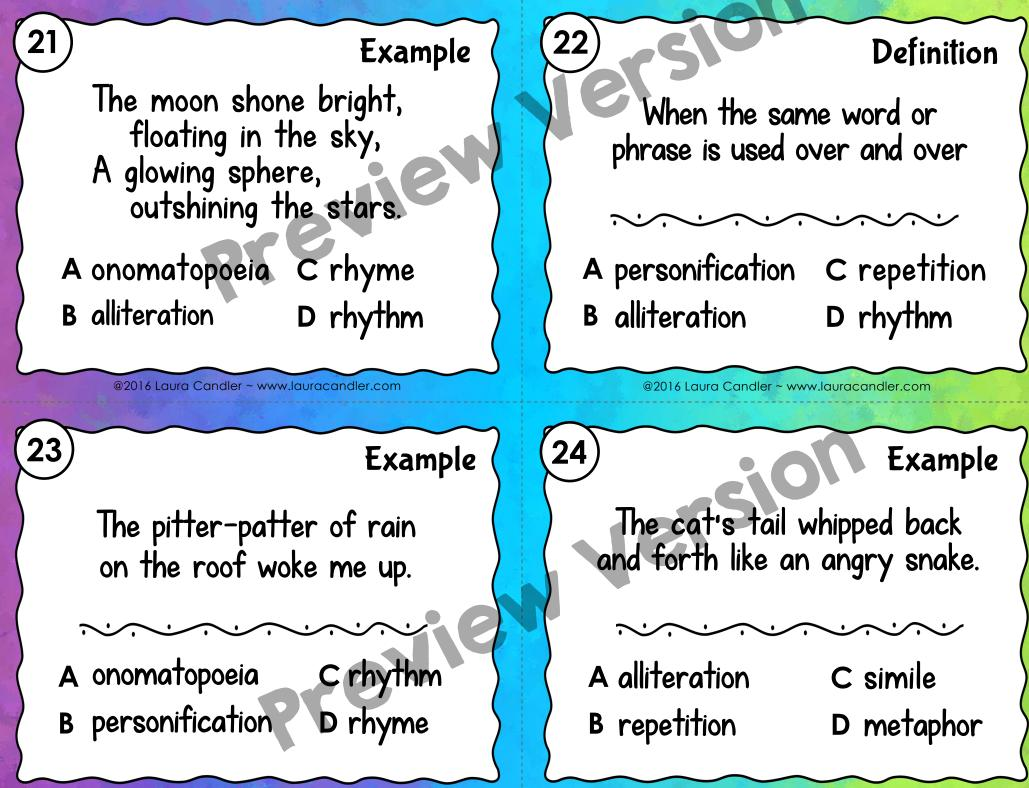





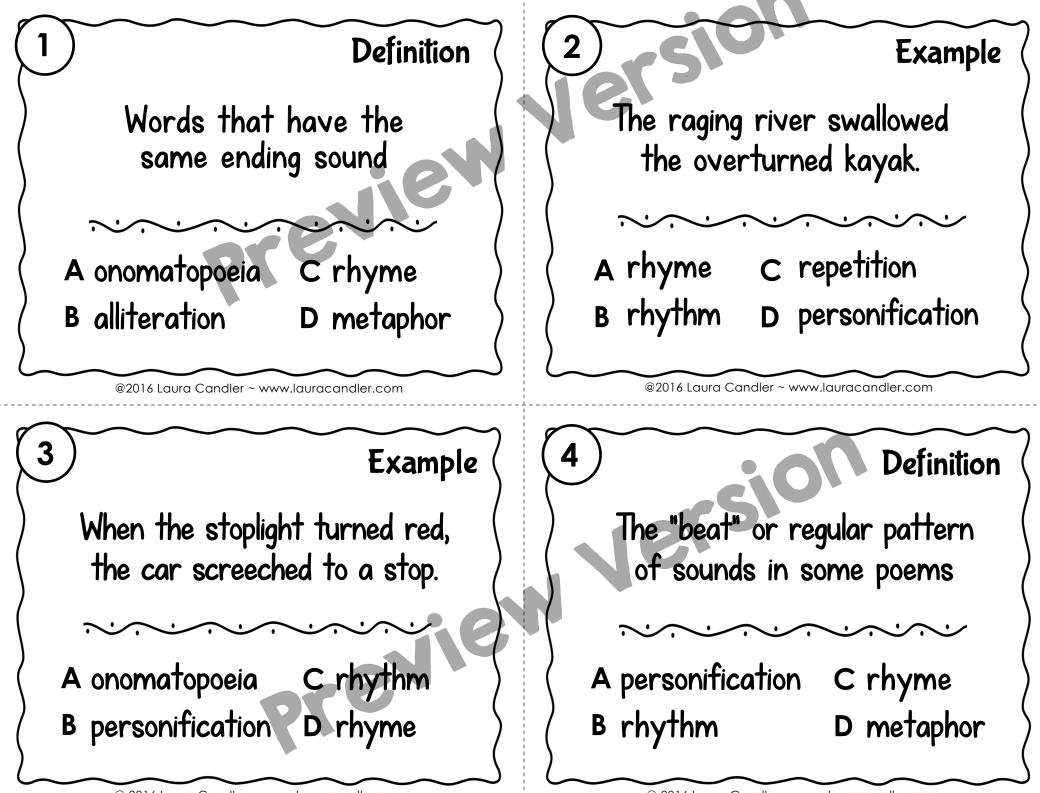


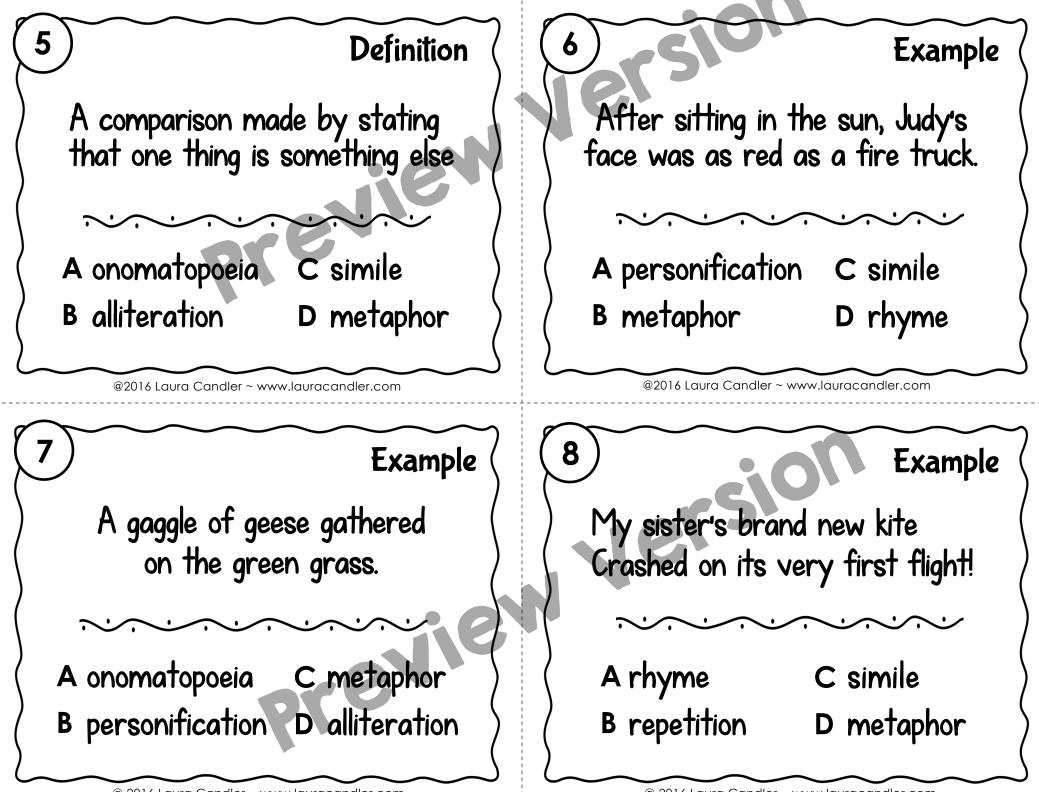


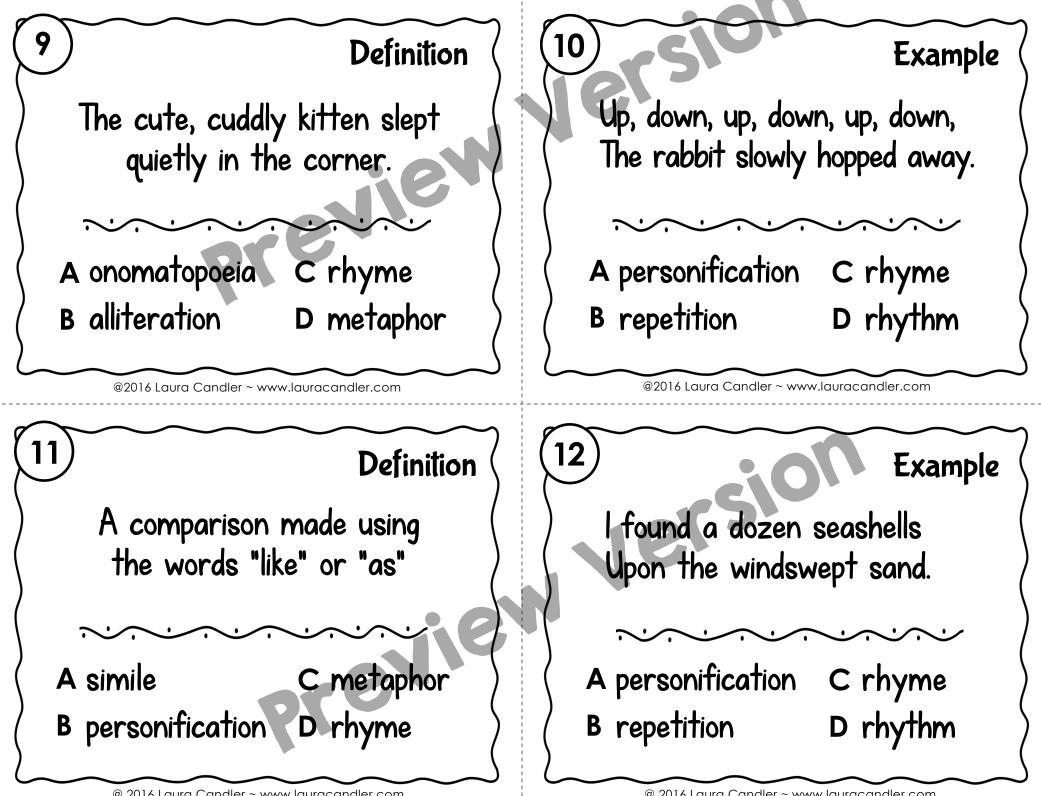


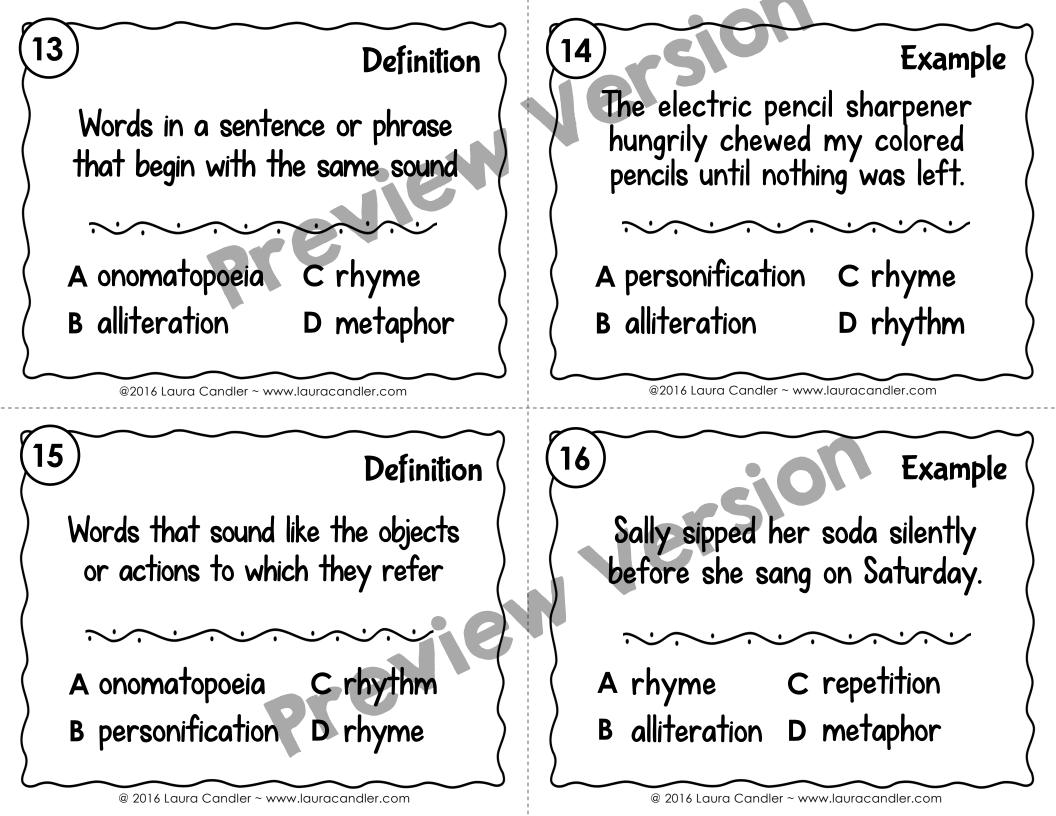


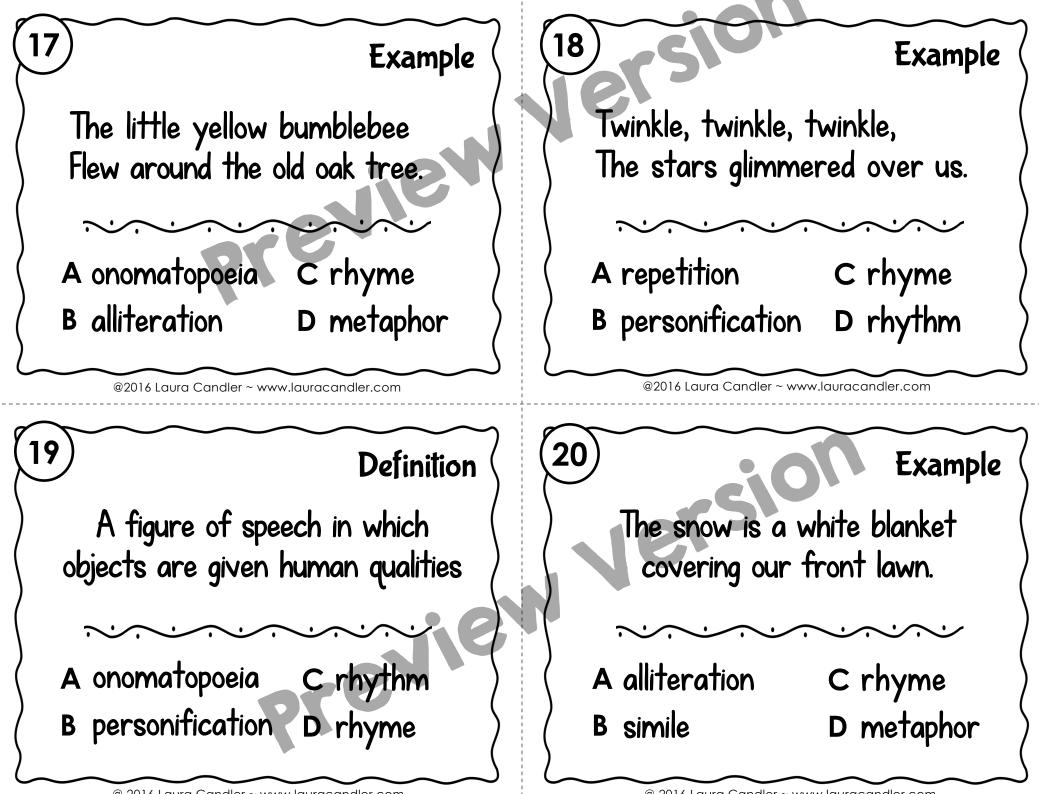


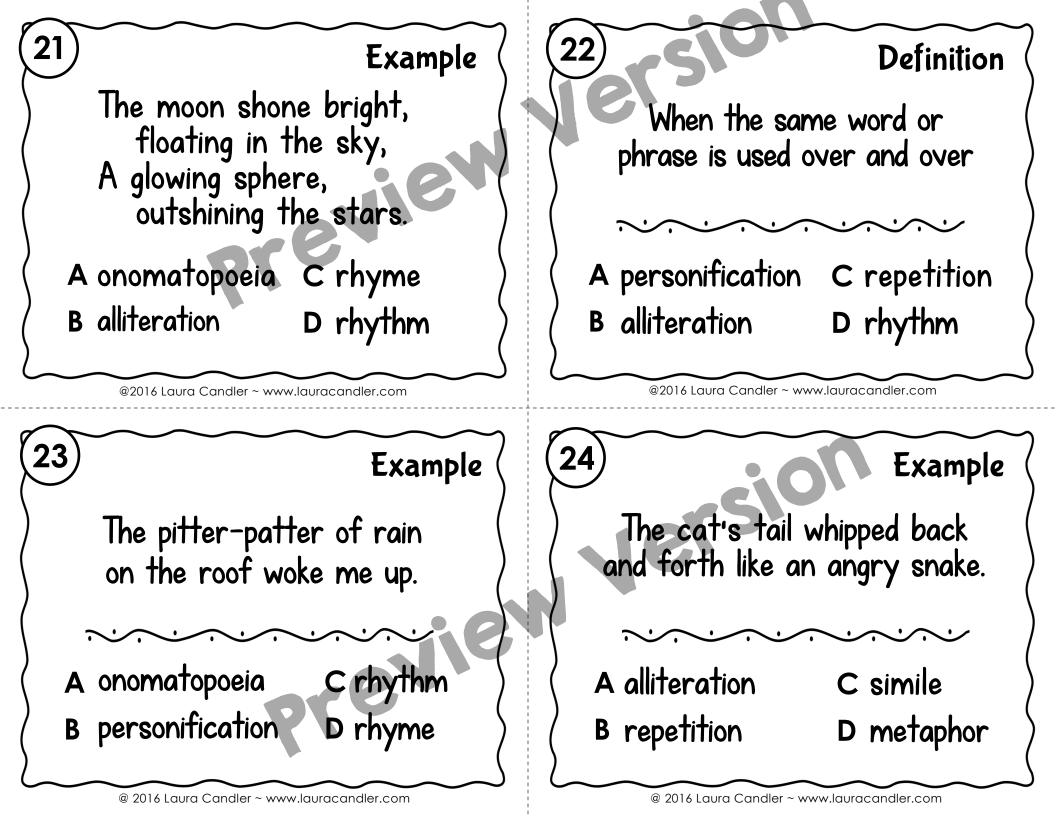












Poetry Task Cards

Answer Recording Form

Directions

Read the definition or example on each task card. Then find the card number below, and circle the letter of the correct poetic device.

Name

Date

					_					
Card		Ans	swer	-		Card		Ans	swer	
1	Α	В	С	D		13	A	В	С	D
2	A	В	С	D		14	A	В	С	D
3	A	В	С	D		15	A	В	С	D
4	A	В	С	D		16	Α	В	С	D
5	A	В	С	D		17	Α	В	С	D
6	A	В	С	D		18	A	В	С	D
7	A	В	С	D		19	Α	В	С	D
8	A	В	С	D		20	A	В	С	D
٩	A	В	С	D		21	Α	В	С	D
10	A	В	С	D		22	Α	В	С	D
11	A	В	С	D		23	A	В	С	D
12	A	В	С	D		24	A	В	С	D



Answer Recording Form

Date _____

Directions

Read the definition or example on each task card. Then find the card number below, and circle the letter of the correct poetic device.



Answer

С

С

С

С

С

С

С

С

С

С

С

С

D

D

D

D

D

D

D

D

D

D

D

D

В

В

В

В

В

В

В

В

В

В

В

В

А

Α

А

Α

Α

A

А

Α

Α

А

Α

Α

					-	
Card		Ans	swer			Card
1	A	В	С	D		13
2	A	В	С	D		14
3	A	В	С	D		15
4	A	В	С	D		16
5	A	В	С	D		17
6	A	В	С	D		18
7	A	В	С	Ð		19
8	A	В	С	D		20
٩	A	В	С	D		21
10	A	В	С	D		22
11	A	В	С	D		23
12	A	В	С	D		24

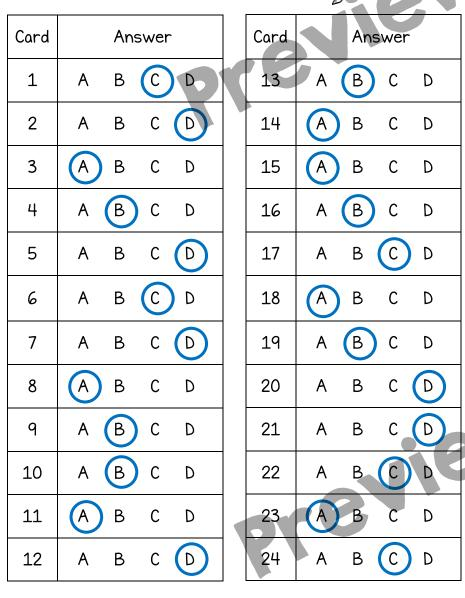


Poetry Task Cards Answer Key

Answer Recording Form

Directions

Read the definition or example on each task card. Then find the card number below, and circle the letter of the correct poetic device.



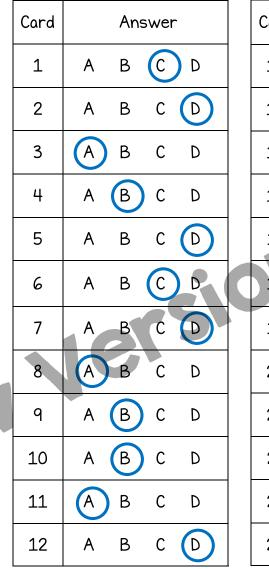
Poetry Task Cards Answer Key

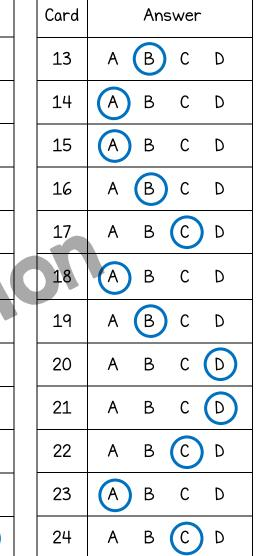
Answer Recording Form

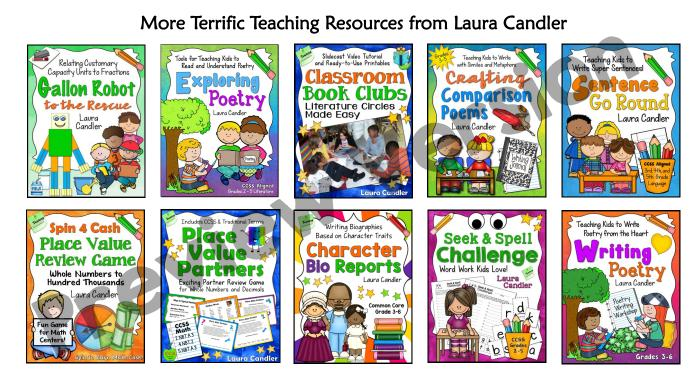
Directions

Read the definition or example on each task card. Then find the card number below, and circle the letter of the correct poetic device.









Copyright Info

Poetry Task Cards is protected by copyright. Unless your school has purchased multiple licenses, your license is for use in your classroom only. You may not distribute it in any form without permission. Please value my hard work by respecting the copyright. Thanks! ~ Laura Candler

Click <u>here</u> to sign up for my <u>Candler's Classroom Connections</u> newsletter. You'll receive exclusive free content and special offers not available anywhere **el**se!











Acknowledgements

Thanks to the teachers who helped me write examples of the poetic devices, those who proofread the task cards, or those offered other suggestions to improve this resource. In particular, I'd like to thank Teresa Franks, Cheryl Cooper, Najda Zada, Alyson Fedak, Emily Starkey, Teresa Smith, Rebecca Saldivar, Jennifer Griffith, Kristi Swartz, and Jo Senftleben.

Artwork Credits Artifex <u>www.teacherspayteachers.com/Store/Artifex</u> Digital Classroom Clipart www.digitalclassroomclipart.com