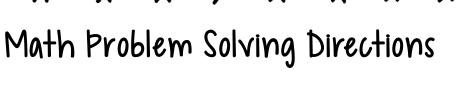
Recharge & Write



Before You Begin

Decide who will be the first Leader. Place a cup or can in the center of the team for the "recharger."

To begin, all team members place their pencils into the recharger. Everyone will need a copy of the math problem worksheet.

What To Do

- 1. The Leader reads the first problem aloud. Team members discuss strategies and methods for solving the problem, but they don't actually solve it in this step.
- 2. The Leader asks if everyone is ready to solve the problem. If some members are not ready, continue discussing the problem. When everyone is ready, all team members take out their pencils and solve the problem on their own. No talking while writing!
- 3. After everyone solves the problem and records their own answer, they place their pencils back into the recharger.
- 4. Rotate Leaders for each problem, and repeat steps 1 3. Be sure to discuss each problem with the group before solving it and recording the answer on your own.

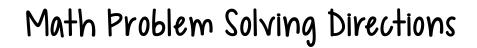


Recharger Rules

Pencils In = Talking Pencils Out = No Talking



Recharge & Write




Before You Begin

Decide who will be the first Leader. Place a cup or can in the center of the team for the "recharger." To begin, all team members place their pencils into the recharger. Everyone will need a copy of the math problem worksheet.

What To Do

- 1. The Leader reads the first problem aloud. Team members discuss strategies and methods for solving the problem, but they don't actually solve it in this step.
- 2. The Leader asks if everyone is ready to solve the problem. If some members are not ready, continue discussing the problem. When everyone is ready, all team members take out their pencils and solve the problem on their own. No talking while writing!
- 3. After everyone solves the problem and records their own answer, they place their pencils back into the recharger.
- 4. Rotate Leaders for each problem, and repeat steps 1 3. Be sure to discuss each problem with the group before solving it and recording the answer on your own.



Recharger Rules

Pencils In = Talking Pencils Out = No Talking

