

Character Bio Reports

Created by Laura Candler www.lauracandler.com



Having students write Character Bio Reports is an easy and effective method of teaching them how to write an original report on a famous person or character. Instead of copying facts and rewording them to write a report, students must research the person's accomplishments and use that information to write a short character analysis. Thoughout this process, students deepen their understanding of character traits. This assignment is so flexible than it can be used several times during the year by focusing on different characters, in this teaching packet, you'll find a basic Character Bio Report assignment along with six different varietions of this activity. This product also includes an editable PowerPoint file with the basic assignment directions and an editable version of the grading rubric.

non Core English Language Arts Standards haracter Bio Reports activity addresses Common Core ELA Standards for grades 3 through 6. The Character Bio Reports activity addresses Common Core ELA Standards for grades 3 through 6. Conducting the research aspect of the assignment meets several of the Informational Text standards for those grade levels. Writing the report addresses multiple writing standards, especially anchor standards and convey the standards are to be a standard to the standards. 2 and 7, which state respectively, "Write informative/explanatory texts to examine a topic and convey ideas and information clearly," and "Conduct short research projects that build knowledge about a topic." See pages 20 and 21 for a complete list of the standards met by this activity.

Tips for Getting StartedThe Character Bio Report lesson will require several days to a week to complete depending on how much class time you devote to the project. This packet contains a variety of direction pages and graphic organizers, but it's not necessary to print them all. The only handout that your students must have is a copy of the directions that you select for this particular assignment. All other materials can be displayed on a projector or recreated with a foldable or homemade graphic organizer. Start by reading the lesson suggestions on the next page which will help you plan this research and writing activity.

Customizing the Directions and Rubric

To create your own custom directions and/or rubric for scoring the reports, open and edit the PowerPoint file located in the product zip file. The font used in both documents is Century Gothic, but you can change it if you prefer a different font or don't have that one installed.

| Table of Contents |
|---|
| Lesson Suggestions 3 Topic Approval Silps 4 Research Page 5 Character Traits List 6 Graphic Organizers 7 Character Bio Rocket 10 Scoring Rubric 11 Lined Paper 12 |
| Bio Report Variations Basic Report |
| |

Book Characters . Native Country Bios....

©2016 Laura Candler's Teaching Resources ~ www.lauracandler.com ~ www.lauracandlerontpt.com

Character Bio Reports Lesson Suggestions

Choose the focus of your assignment. You can use the basic Character Bio directions and leave it completely open-ended, or you can use one of the direction pages at the end of this packet. Write your assignment deadline on the line at the bottom of the page, and print a copy for each student. If you plan to use the Character Bio Rubric to score their reports, display a copy of the rubric and explain it to your students.

2. Brainstorming Topics and Selecting a Character

After you present the assignment, provide class time to brainstorm characters for their writing topic. Then ask students to fill out a Topic Approval slip with the name of the character they want to research and submit it to you for approval.

Researching
Give students a copy of the Research Notes page, or have them take notes on their own paper. Remind them to record their sources if you plan to have them report their sources later. If possible, arrange for them to have class time or computer time for research.

Display the Character Traits list and discuss the meanings of unfamiliar words. Ask your students to select three character traits that best describe their person. Ask them to list details from their research notes to support their chosen character traits. In some cases they may need to conduct a little more research to find additional supporting details. (Note: During the lesson, you might realize that your students need more work with character traits. If so, you may want to use the lessons in Analyzing Character Traits before continuing the Character Bio Reports lesson.)

5. Organizing Ideas

Organizing locas.

Teach your students how to organize their ideas before writing their reports. Choose the graphic organizer or foldable that you feel is most appropriate for the lesson and introduce it to your students. They should write one character trait at the top of each section or on the foldable flaps. and list supporting details underneath.

and list supporting details underheath.

6. Writing the Report
When students are ready to write, introduce them to the 5-paragraph essay format shown on the Character Bio Rocket. Explain the kinds of information and details they need to include in each part of their report. After they write their rough drafts, display the Character Bio Rocket again and ask them to review their papers to see if they have included all necessary information. If desired, provide time for writing conferences as well as time to write the final drafts. A lined-paper template with a border is provided, but you may prefer to have your students type their reports or write them on their own paper.

Assessing and/or Grading the Report

If you'd like to use the scoring rubric on page 11, assess each aspect of the paper by assigning it a value from 1 (low) to 5 (high). Total the points and use the scale under the rubric to assign a letter grade. You can customize this rubric using the editable PowerPoint file provided.







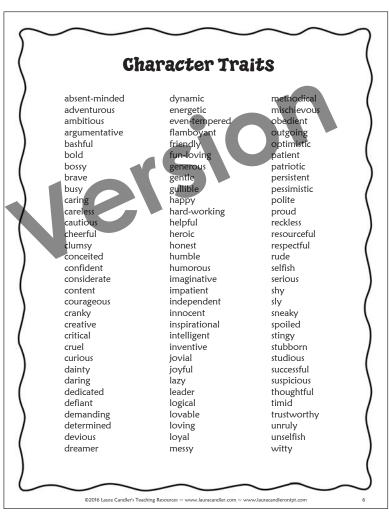







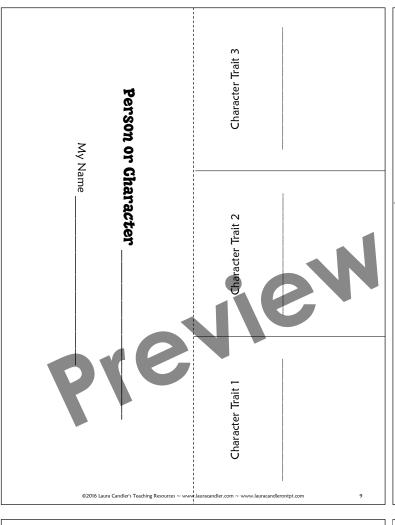
| Name | Approval Given? | Yes | No |
|--|------------------------------------|------------|-------|
| I plan to write my Character Bio about | | | · |
| The reason I selected this person is | | | 4 |
| | | | |
| | | | |
| Name | Approval Given? | Yes | No |
| I plan to write my Character Bio about | | | |
| The reason I selected this person is | | | |
| | | | |
| | | | |
| | | | |
| Name | Approval Given? | Yes | No |
| I plan to write my Character Bio about | | | |
| The reason I selected this person is | | | |
| | | | |
| | | | |
| | | | |
| Name | Approval Given? | Yes | No |
| I plan to write my Character Bio about | | | |
| The reason I selected this person is | | | |
| | | | |
| ©2016 Laura Candler's Teaching Resources ~ w | ww.lauracandler.com ~ www.lauracan | dlerontpt. | com 4 |


| F | amous Person or Character |
|----|---|
| lı | mportant Background Information: |
| - | |
| - | |
| _ | Accomplishments, Events, or Important Life Experiences: |
| - | |
| - | |
| - | |
| - | 20 |
| - | |
| - | 040 |
| - | DIO |
| - | |
| - | |
| - | |
| | |











Character Bio Report Rubric

Famous Person or Character _

| Grading Criteria | Points (5 max) |
|---|-------------------|
| Content (ideas, accurate information, elaboration, clarity, etc.) | |
| Organization (introduction, complete body, satisfying conclusion) | |
| Conventions (spelling, punctuation, capitalization, etc.) | |
| Sentence Structure (length, no run-ons, no fragments, etc.) | |
| Overall Quality (effort, appearance, directions followed, etc.) | |
| Total Points/Average | |

0-5=F, 6-10=D, 11-15=C, 16-20=B, 21-25=A

Name

Character Bio Report Rubric

Famous Person or Character _

| Grading Criteria | Points (5 max) |
|---|-------------------|
| Content (ideas, accurate information, elaboration, clarity, etc.) | |
| Organization (introduction, complete body, satisfying conclusion) | |
| Conventions (spelling, punctuation, capitalization, etc.) | |
| Sentence Structure (length, no run-ons, no fragments, etc.) | |
| Overall Quality (effort, appearance, directions followed, etc.) | |
| Total Points/Average | |

0 - 5 = F, 6 - 10 = D, 11 - 15 = C, 16 - 20 = B, 21 - 25 = A

 $\texttt{@2016 Laura Candler's Teaching Resources} \sim www.lauracandler.com \sim www.lauracandlerontpt.com$

11



Character Bio Report

What character traits are demonstrated by people who excel in their professions and achieve greatness? To find out, you'll research one person, past or present, whom vou admire. You'll discover facts about his or her life experiences and accomplishments, and you'll use this information to write a short report organized according to that person's character traits. Follow the steps below to write a report that rocks!



Step 1: Select a Topic

Brainstorm a list of people you admire. They may be living now or have lived long ago. Consider presidents, inventors, civil rights leaders, teachers, writers, or community members. Then choose one person as the focus of your paper.

Step 2: Research Character

Research your character using a wide variety of resources. If the person is someone you know, try to arrange an interview. Continue your research until you have listed at least 8 to 10 accomplishments or important life experiences that demonstrate that

Step 3: Select Character Traits

Think about the person's accomplishments and important life experiences. What traits describe this person? Refer to the Character Traits list and select three traits that are supported by your research.

Step 4: Organize Ideas

Organize vour ideas before writing. Write your three character traits, and unde one record the details that support your selections.

Step 5: Write the Report

write an essay using the information from your research. Start with an introduction that gives brief biographical information. The body should include at least three paragraphs, one paragraph per character trait. Conclude with a paragraph that explains why you selected this person or offers some reflection on the person's accomplishments and impact or a state. on the person's accomplishments and impact on society. Revise your first draft and write your final copy.



Assignment Due Date

©2016 Laura Candler's Teaching Resources ~ www.lauracandler.com ~ www.lauracandlerontpt.com

President Bio Report

For this assignment, you'll be researching one president and writing a short report. First, you'll choose a President, past or present, whom you admire. Then you'll research facts about his or her life experiences and accomplishments. Then you'll use what you learned to write a short report organized according to that perscharacter traits. Follow the steps below to write a report that ro



Step 1: Select a President
Brainstorm a list of Presidents you admire. They may be living now or have lived long ago. You may have to do a little research before you can make your selection. Then choose one President as the focus of your paper.

pp 2: Research President search this President using a variety of resources. Continue your research until you ve listed at least 8 to 10 accomplishments or important life experiences that monstrate that person's character. You'll also need to record basic background mation about that President.

Step 3: Select Character Traits

Think about the President's accomplishments and important life experiences. What traits describe this person? Refer to the Character Traits list and select three traits that are supported by your research.

Step 4: Organize Ideas

Organize your ideas before writing. Write your three character traits, and under each one record the details that support your selections.

Step 5: Write the Report

Write an essay using the information from your research. Start with an introduction followed by at least one paragraph on each of the three character traits you selected. Show that the President you selected demonstrates each character trait. Conclude with a paragraph that explains why you selected this President or a reflection on his or her accomplishments. Revise your first draft and write your final copy.



Assignment Due Date

©2016 Laura Candler's Teaching Resources ~ www.lauracandler.com ~ www.lauracandlerontpt.com

Scientist/Inventor Bio Report

Over the past centuries, scientists and inventors have been responsible for huge changes in our society. Their accomplishments, discoveries, and inventions have revolutionized the way we communicate, live, travel, and store information. What character traits are demonstrated by people whose lives have such tremendous impact? To find out, you'll research one scientist or inventor, past or present, whom you admire. You'll discover facts about his or her life experiences and accomplishments, and you'll use this information to write a short report organized according to that person's character traits. Follow the steps below to write a report that rocks!

Step 1: Select a Topic

Brainstorm a list of scientists or inventors, past or present, that you admire. You may want to think of an invention or discovery important to you and write about the inventor or scientist responsible for that discovery.

Step 2: Research Scientist or Inventor

Research your scientist or inventor using a wide variety of resources. You'll need a few basic facts about the invention or discovery, but you should focus your research on the person behind the discovery. If the person is someone you know, try to arrange an interview. Continue your research until you list at least 8 to 10 accomplishments or important life experiences that demonstrate that person's character

Step 3: Select Character Traits

Think about the person's accomplishments and important life experiences. What tra describe this person? Refer to the Character Traits list and select three traits that are. supported by your research.

Step 4: Organize Ideas

step 4: Organize locas
Organize your ideas before writing, Write your three character traits, and under each
one record the details that support your selections.

Step 5: Write the Report

Step 5: Write the Report Write an essay using the information from your research. Start with an introduction that includes background details about the invention or discovery. The body of your paper should include at least three paragraphs, one paragraph for each character trait. Conclude with a paragraph that explains why you chose this scientist or a reflection on the person's accomplishments. Revise your first draft and write your final copy.



Assignment Due Date

Historical Figure Bio Report

What character traits were demonstrated by people who achieved greatness in the past? To find out, you'll research one historical figure whom you admire. You'll discover facts about his or her life experiences and accomplishments, and you'll use this information to write a short report organized according to that person's character traits. Follow the below to write a report that rocks!



Brainstorm a list of historical figures that you admire. You may need to do some research before you are able to make your selection. Then choose one person to use as the focus of your paper.

ep 2: Research Historical Figure esearch your historical figure using a wide variety of resources. Continue your ch until you have listed at least 8 to 10 accomplishments or important life experiences that demonstrate that person's character.

Step 3: Select Character Traits

Think about the person's accomplishments and important life experiences. What traits describe this person? Refer to the Character Traits list and select three traits that are supported by your research.

Step 4: Organize Ideas

Organize your ideas before writing. Write your three character traits, and under each one record the details that support your selections.

Step 5: Write the Report

Write an essay using the information from your research. Start with an introduction that includes background information about the major contributions of this historical figure. The body of your paper should include at least three paragraphs, one paragraph per character trait. Conclude with a brief paragraph that explains why you chose this historical figure or a reflection on the person's accomplishments. Revise your first draft and write your final copy.



Assignment Due Date ____

African American Bio Report

For this assignment, you'll write a report about an African American (past or present) who is recognized for his or her accomplishments and contributions. You'll choose a person whom you admire and who had a positive impact on others. Next, you'll conduct research to discover facts about the person's life experiences and accomplishments, and you'll use this information to write a short report organized according to that person's character traits. Follow the steps below to write a report that rocks!

Step 1: Select an African American

Brainstorm a list of African Americans you admire. They may be living now or have lived long ago. You may have to do a little research before you can make your selection. Then choose one person who will be the focus of your paper.

Step 2: Research and Record Facts

Research this person using a variety of resources. Begin by recording background facts and information about your person. Continue your research until you have listed at least 8 to 10 of the person's accomplishments or important life experiences.

Step 3: Select Character Traits

Think about the person's accomplishments and important life experiences, describe this person? Select <u>three</u> traits that are supported by your research.

Step 4: Organize Ideas

Organize voor ideas before writing. Write your three character traits on a 3-part graphic organizer, and under each trait record the details that support your selections.

Step 5: Write the Report

Write an essay using the information from your research. Start with an introduction followed by at least three paragraphs, one paragraph per character trait. Conclude with a brief paragraph that offers a personal connection or a reflection on that person's accomplishments and/on impact on others' lives. Revise your first draft and write your final copy.





©2016 Laura Candler's Teaching Resources ~ www.lauracandler.com ~ www.lauracandlerontpt.com

Native Country Character Bio Reports

Research an important person from your native country. The person may be still living or someone from the past. How has this person positively impacted your country or the country where he or she now positively impacted your country or the country where he or she now lives? What character traits describe this individual? To find out, you'll be researching this person and writing a short report in the form of a character analysis. First, you'll research facts about his or her life experiences and accomplishments. Then you'll use this information to write a short report organized according to his or her character traits. Follow the steps below to write a report that rocks!



Brainstorm a list of important people from your country. You may need to do some research before you are able to make your selection. Then choose one person to use as the focus of your paper.

Step 2: Research Historical Figure Research this person using a wide variety of resources. Continue your research until you have listed at least 8 to 10 accomplishments or nportant life experiences that demonstrate that person's character.

Step 3: Select Character Traits

Think about the person's accomplishments and important life experiences. What traits describe this person? Refer to the Character Traits list and select three traits that are supported by your research.

Step 4: Organize Ideas

Organize your ideas before writing. Write your three character traits, and under each one record the details that support your selections.

Step 5: Write the Report

Write an essay using the information from your research. Start with an introduction that includes background information about the major contributions of this person. The body of your paper should include at least three paragraphs, one paragraph per character trait. Conclude with a brief paragraph that explains why you chose this historical figure or a reflection on the person's accomplishments. Revise your first draft and write your final copy.







©2016 Laura Candler's Teaching Resources ~ www.lauracandler.com ~ www.lauracandlerontpt.com

Book Character Bio Report

Think of a book character whom you admire or with whom you can identify. What traits does this character demonstrate? To find out, you'll gather details about that character's words and actions, and you'll use this information to write a short report organized according to that character's traits. Follow the steps below to write a report that rocks!



Step 1: Select a Topic

Brainstorm a list of book characters you admire. Start by thinking of your favorite books and the important characters in those books. Then choose one character as the focus of your paper.

Step 2: Identify Character Traits

Based on your reading, what character traits describe this person? Refer to the Character Traits list and select three traits that you'll be able to justify with evidence from the text.

Step 3: Find Supporting Details

Find a copy of the book where you were first introduced to this character. Scan the text to find clues about the character's traits. Look for the character's actions, his or her words, and the descriptions given by the author. Continue scanning and recording ideas until you have listed at least 8 to 10 details that demonstrate that person's charact

Step 4: Organize Ideas

Organize your ideas before writing. Write your three character traits, and under each one record the details that support your selections.

Step 5: Write the Report

Step 5: Write the Report
Write an essay using the information you gathered. Start with an
introduction in which you identify the book's title and author as
well as the character you have chosen to analyze. Include a onesentence summary of the book's plot. In the body of your paper,
write at least three more paragraphs, one paragraph about each
trait. Conclude with a brief paragraph explaining why you chose to
write about this person and what you can learn from the character.
Revise your first draft and write your final copy.



Assignment Due Date



Common Core Aligned 3rd and 4th Grade Writing Standards



The lessons in Character Bio Reports are aligned with these standards

3rd Grade

- W.3.2. Write informative/explanatory texts to examine a topic clearly.
- clearly. Introduce a topic and group related information togeth lude illustrations when useful to
- aiding comprehension.

 Develop the topic with facts, definitions, and details.

 Use linking words and phrases (e.g., also, another, and, more, but) to connect ideas within categories of information.

 Provide a concluding statement or section.
- ncluding statement or section
- W.3, 4. With guidance and support from adults, produce writing in which the development and organization are appropriate to task and purpose.
- W.3.5. With guidance and support from peers and adults, develop and strengthen writing as needed by planning, revising, and editing.
- W.3.7. Conduct short research projects that build knowledge about a topic.

4th Grade

- W.4.2. Write informative/explanatory texts to examine a topic and convey ideas and information
- clearly.

 Introduce a topic clearly and group related information in paragraphs and sections; include formatting (e.g., headings), illustrations, and multimedia when useful to aiding comprehension.
- Develop the topic with facts, definitions, concrete details, quotations, or other information and examples related to the topic
- · Link ideas within categories of information using words and phrases (e.g., another, for example,
- Use precise language and domain-specific vocabulary to inform about or explain the topic Provide a concluding statement or section related to the information or explanation presented.
- W.4.4. Produce clear and coherent writing in which the development and organization are appropriate to task, purpose, and audience. (Grade-specific expectations for writing types are defined in standards 1–3 above.)
- W.4.5. With guidance and support from peers and adults, develop and strengthen writing as needed by planning, revising, and editing
- W.4.7. Conduct short research projects that build knowledge through investigation of different aspects of a topic.



Common Core Aligned 5th and 6th Grade Writing Standards



The lessons in Character Bio Reports are aligned with these standards:

- W.5.2. Write informative/explanatory texts to examine a topic and convey ideas and information clearly.

 Introduce a topic clearly, provide a general observation and focus, and group related information logically; include formatting (e.g., headings), illustrations, and multimedia when useful to aiding nprehension.
- Develop the topic with facts, definitions, concrete details, quotations, or other information and examples related to the topic.
- Link ideas within and across categories of information using words, phrases, and clauses (e.g., in contrast, especially).
- Use precise language and domain-specific vocabulary to inform about or explain the topic. Provide a concluding statement or section related to the information or explanation presented.
- W.5.4. Produce clear and coherent writing in which the development and organization are appropriate to task, purpose, and audience.
- W.5.5. With guidance and support from peers and adults, develop and strengthen writing as needed by planning, revising, editing, rewriting, or trying a new approach.
- W.5.7. Conduct short research projects that use several sources to build knowledge through investigation of different aspects of a topic.
- W.5.8. Recall relevant information from experiences or gather re digital sources; summarize or paraphrase information in notes levant information from print and and finished work, and provide a lis of sources.

6th Grade

- W.6.2. Write informative/explanatory texts to examine a information through the selection, organization, and are nine a topic and convey ideas, concepts, and analysis of relevant content. is, concrete details, quotations, or other information Develop the topic with relevant facts, definitions, concruded and and and and and and and and and are to the topic with relevant facts, definitions, concruded examples.

- and examples.

 Use appropriate transitions to clarify the relationships among ideas and concepts.

 Use precise language and domain-specific vocabulary to inform about or explain the topic.

 Establish and maintain a formal style.

 Provide a concluding statement or section that follows from the information or explanation presented:
- W.6.4. Produce clear and coherent writing in which the development, organization, and style are appropriate to task, purpose, and audience. (Grade-specific expectations for writing types are defined in standards 1-3 above.)
- W.6.5. With some guidance and support from peers and adults, develop and strengthen writing as needed by planning, revising, editing, rewriting, or trying a new approach

©2016 Laura Candler's Teaching Resources ~ www.lauracandler.com ~ www.lauracandlerontpt.com

More Terrific Teaching Resources from Laura Candler Click each item to find it in my TpT store





























Character Bio Reports is protected by copyright. Your single user purchase entitles you to make copies for your classroom only. You may not distribute this product in print or digital form without written permission. Thanks for ecting my intellectual property rights! ~ Laura Candler

I love creating resources for teachers, and hope you enjoyed this product!

For more teaching resources, click <u>here</u> to sign up for <u>Candler's Classroom</u>

<u>Connections</u>, my free email newsletter. You'll receive teaching tips, updates on products, and special offers not available anywhere else! Subscribers also gain access to *Laura's Best Freebles* a private page with dozens of my very best free resources organized into categories.















Artwork Credits

Digital Classroom Clipart www.digitalclassroomclipart.com

Educlips www.teacherspayteachers.com/Store/Educlips
Ms. Fultz's Cornerwww.teacherspayteachers.com/Store/Msfultzscorner

©2016 Laura Candler's Teaching Resources ~ www.lauracandler.com ~ www.lauracandlerontpt.com



21